### 6 - 4 . How to keep your men well.

When you have finished using the "men", immediately wipe it with a well-wrung damp cloth and then dry it. Sweat and dirt breed germs and will smell.

Even when the outside dries it is hard to dry the inside, so you should hang it in a well ventilated place, or put newspaper or a desiccant inside.

When the cloth on the inside of men futon and the edge of men futon rubs against each other to the shoulder can thin completely, let's have Mr. protector shop apply the cloth and leather before inside cotton and the rug are seen.




#### Adjusting the lengths of the men cords

Put your "men" on and tie the cords. Adjust the cords so that they are hang 40cm below the knot, and then cut off any excess.

Unthread the ends for 3 or 4 cm.
Take two or three of the threads and twist them into two



Wrap the two strands once round the whole cord.

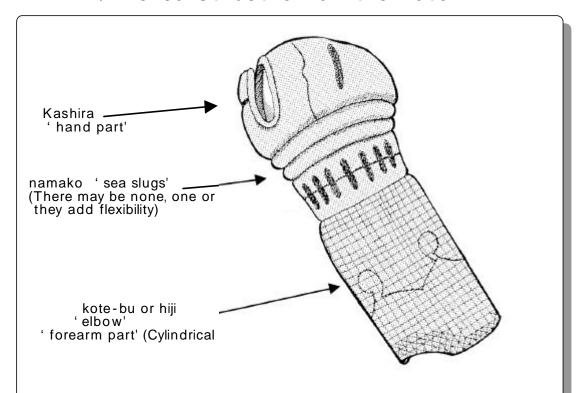


Tie them tightly and arrange them neatly.



## 7. The kote 'gauntlets'小手·甲手

#### 7 - 1. The construction of the kote



The kote is made of indigo dyed cloth and deer hide, silk (or equivalent) ornamental thread, cotton or blanket material, the hand-part is made of deer hair (or equivalent) and two cords.

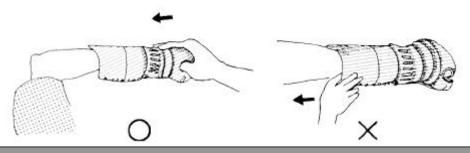
Size; It is not easy to use when it is too large, and when it is small, can <a href="https://www.nature.com/hands/doi.org/">hands/doi.org/</a>.

Material; Kote is made with the hair of the deer in the decoration string of a cotton cloth of the indigo dye, deer's skin, artificial leather (clarino), and silk (or, chemical fiber), cotton, rugs (or, it is old blanket), and heads (or, chemical cotton) and two etc. small hand strings.

### 7 - 2 . Putting on the kote

Put on the kote by pushing the glove.

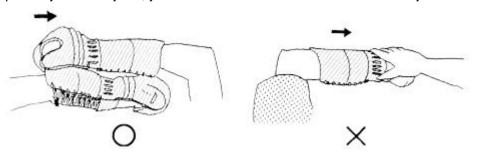
If you pull the forearm section you will deform the kote and hurt the joint.



### 7 - 3 . Taking the kote off

The kote will come off easily if you push from the elbow.

If you pull beyond the joint, you will deform the kote and hurt the joint.



### 7 - 4 . How to keep your kote well

Sweat and dirt make the kote smell, so we recommend you dry it soon after use. (Recently washable kote made of artificial leather and fabric have come onto the market.)

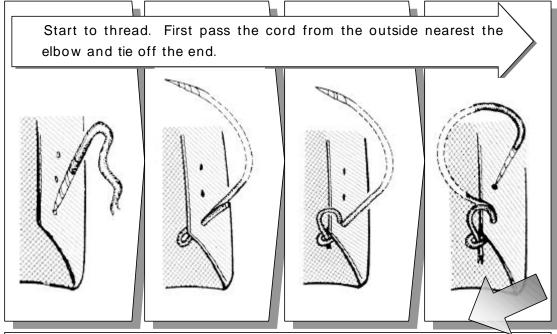
When you've finished training, stretch out the palm leather as shown in the picture and dry it. Occasionally rub it.

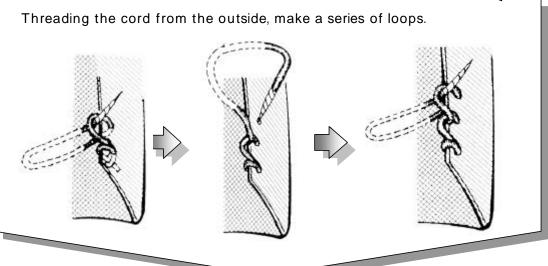
Like the men, the interior of the kote is hard to dry. You should hang it in a well ventilated place, or put newspaper or a desiccant inside.

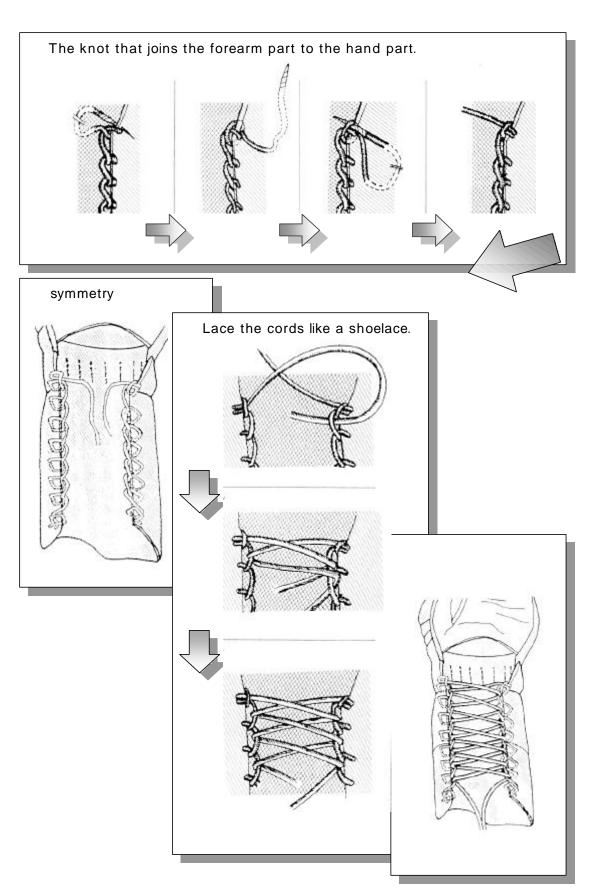


## 7 - 5 . Tying the kote cords

Wind about 3cm of scotch tape to the end of the cord and make it into a point.







The finishing touches Gather the two cords together. Tie each cord to the other. Retie them to each other.

## 8 . The equipment bag 防具袋

### 8 - 1 . The construction of the equipment bag

The carrying bag is for carrying your gear, not storing it. If you need to leave the gear in for a while then you should use newspaper and desiccants to help keep it dry, and you need to be careful of mold.

### 8 - 2 . Putting the gear in

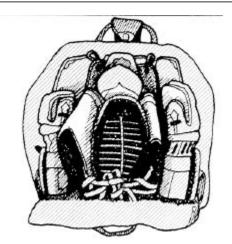
Fold the "hakama" and lay them on the bottom.

Wrap the "tare" round the "do" and put them in.

Put the "men" in.

Put the "kote" in.

Fold the "kendogi" and put it in.




### 8 - 3 . Taking the gear out

Take out the kendogi and kote.

Put the kote in front of and to the right of your right knee and then put your men on them.

Spread the tenugui on top of the men.

Take the do out and place the tare so your name faces the front, and take your hakama out.

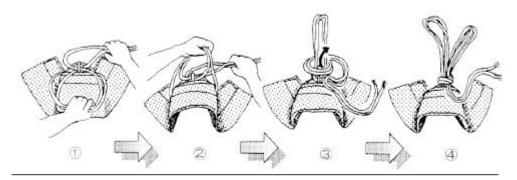


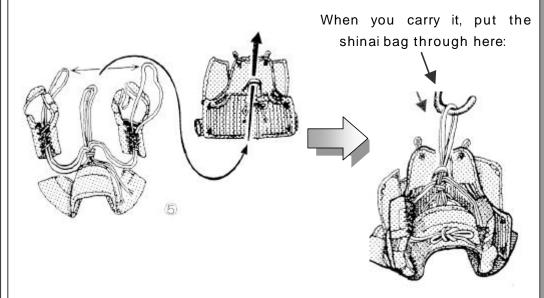
Note: The "kote" can face forwards or sideways or even be placed in front of your left knee, depending on the custom where you practice.

Small Knoeledges

#### Hanging up your gear

- Q: What is the leather loop on the back of the do for?
- A: As shown in the diagram below, the men cords can be looped so as to make the men easy to carry and hang up. In the old days, the gear was hung from the ceiling of the dojo and special windows were opened to let the wind blow over it.





Note: Some people loop the cord round the kote's hand part, but it damages them.

# 9.Glossary

dodai do plate dojo training hall ha blade hakama trousers haraobi gut belt hiji elbow himo cord, sash or string jinbu blade kanji Chinese characters kashira hand part (of the "kote") katana Japanese sword kawa-himo leather loop (on the hilt leather) keichiku a kind of bamboo (that grows in warm areas) keikogi training jacket kendogi training jacket kensen sword tip kissaki sword tip komono small leather loop (on the tsuru) koshi-ita back plate (of the hakama) kote gauntlets kote-bu forearm part (of the kote) men helmet men-buton-bu the men futon area men-gane men grill' madake (Phyllostachys bambusoides) mine back of blade mono-uchi cutting area (of the shinai)	
chichi-gawa leather loops 27,28,33 chigiri small iron plate in the shinai handle do breastplate do-yoko-chichi-gawa side leather loops(of the do) 27 dodai do plate dojo training hall ha blade hakama trousers haraobi gut belt hiji elbow himo cord, sash or string 41 jinbu blade kanji Chinese characters kashira hand part (of the "kote") katana Japanese sword kawa-himo leather loop (on the hill leather) keichiku a kind of bamboo (that grows in warm areas) keikogi training jacket kendogi training jacket kendogi training jacket skoshi-ita back plate (of the hakama) kote gauntlets kote-bu forearm part (of the kote) men helmet men-buton-bu the men futon area men-gane men grill' madake (Phyllostachys bambusoides) mine back of blade mono-uchi cutting area (of the shinai)	
chigiri small iron plate in the shinai handle do breastplate do-yoko-chichi-gawa side leather loops(of the do) dojo training hall ha blade hakama trousers haraobi gut belt hiji elbow himo cord, sash or string 41 jinbu blade kanji Chinese characters kashira hand part (of the "kote") katana Japanese sword kawa-himo leather loop (on the hilt leather) keichiku akind of bamboo (that grows in warm areas) keikogi training jacket kendogi training jacket kensen sword tip kissaki sword tip komono small leather loop (on the tsuru) koshi-ita back plate (of the hakama) kote gauntlets kote-bu forearm part (of the kote) men helmet men-buton-bu the men futon area men-gane men grill' madake (Phyllostachys bambusoides) mine back of blade mono-uchi cutting area (of the shinai)	17 3 3 5
do breastplate do-yoko-chichi-gawa side leather loops(of the do)  dodai do plate dojo training hall ha blade hakama trousers haraobi gut belt hiji elbow himo cord, sash or string 41 jinbu blade kanji Chinese characters kashira hand part (of the "kote") katana Japanese sword kawa-himo leather loop (on the hilt leather) keichiku a kind of bamboo (that grows in warm areas) keikogi training jacket kendogi training jacket kensen sword tip kissaki sword tip komono small leather loop (on the tsuru) koshi-ita back plate (of the hakama) kote gauntlets kote-bu forearm part (of the kote) men helmet men-buton-bu the men futon area men-gane men grill' madake (Phyllostachys bambusoides) mine back of blade mono-uchi cutting area (of the shinai)	10
do-yoko-chichi-gawa side leather loops(of the do)  dodai do plate  dojo training hall  ha blade  hakama trousers  haraobi gut belt  hiji elbow  himo cord, sash or string 41  jinbu blade  kanji Chinese characters  kashira hand part (of the "kote")  katana Japanese sword  kawa-himo leather loop (on the hilt leather)  keichiku warm areas)  keikogi training jacket  kendogi training jacket  kensen sword tip  kissaki sword tip  komono small leather loop (on the tsuru)  koshi-ita back plate (of the hakama)  kote gauntlets  kote-bu forearm part (of the kote)  men helmet  men-buton-bu the men futon area  men-gane men grill'  madake (Phyllostachys bambusoides)  mine back of blade  mono-uchi cutting area (of the shinai)	27
dodai do plate dojo training hall ha blade hakama trousers haraobi gut belt hiji elbow himo cord, sash or string jinbu blade kanji Chinese characters kashira hand part (of the "kote") katana Japanese sword kawa-himo leather loop (on the hilt leather) keichiku a kind of bamboo (that grows in warm areas) keikogi training jacket kendogi training jacket kensen sword tip kissaki sword tip komono small leather loop (on the tsuru) koshi-ita back plate (of the hakama) kote gauntlets kote-bu forearm part (of the kote) men helmet men-buton-bu the men futon area men-chichi-gawa leather loops (on the men 34 men-gane men grill' madake (Phyllostachys bambusoides) mine back of blade mono-uchi cutting area (of the shinai)	7,28
dojo training hall ha blade hakama trousers haraobi gut belt hiji elbow himo cord, sash or string 41 jinbu blade kanji Chinese characters kashira hand part (of the "kote") katana Japanese sword kawa-himo leather loop (on the hilt leather) keichiku a kind of bamboo (that grows in warm areas) keikogi training jacket kendogi training jacket kensen sword tip kissaki sword tip kissaki sword tip komono small leather loop (on the tsuru) koshi-ita back plate (of the hakama) kote gauntlets kote-bu forearm part (of the kote) men helmet men-buton-bu the men futon area men-chichi-gawa leather loops (on the men 34 men-gane men grill' madake (Phyllostachys bambusoides) mine back of blade mono-uchi cutting area (of the shinai)	27
ha blade hakama trousers haraobi gut belt hiji elbow himo cord, sash or string 41 jinbu blade kanji Chinese characters kashira hand part (of the "kote") katana Japanese sword kawa-himo leather loop (on the hilt leather) keichiku a kind of bamboo (that grows in warm areas) keikogi training jacket kendogi training jacket kensen sword tip kissaki sword tip kissaki sword tip komono small leather loop (on the tsuru) koshi-ita back plate (of the hakama) kote gauntlets kote-bu forearm part (of the kote) men helmet men-buton-bu the men futon area men-gane men grill' madake (Phyllostachys bambusoides) mine back of blade mono-uchi cutting area (of the shinai)	48
hakama trousers haraobi gut belt hiji elbow himo cord, sash or string 41 jinbu blade kanji Chinese characters kashira hand part (of the "kote") katana Japanese sword kawa-himo leather loop (on the hilt leather) keichiku a kind of bamboo (that grows in warm areas) keikogi training jacket kendogi training jacket kensen sword tip kissaki sword tip kissaki sword tip komono small leather loop (on the tsuru) koshi-ita back plate (of the hakama) kote gauntlets kote-bu forearm part (of the kote) men helmet men-buton-bu the men futon area men-gane men grill' madake (Phyllostachys bambusoides) mine back of blade mono-uchi cutting area (of the shinai)	17
haraobi gut belt hiji elbow himo cord, sash or string 41 jinbu blade kanji Chinese characters kashira hand part (of the "kote") katana Japanese sword kawa-himo leather loop (on the hilt leather) keichiku a kind of bamboo (that grows in warm areas) keikogi training jacket kendogi training jacket kensen sword tip kissaki sword tip komono small leather loop (on the tsuru) koshi-ita back plate (of the hakama) kote gauntlets kote-bu forearm part (of the kote) men helmet men-buton-bu the men futon area men-chichi-gawa leather loops (on the men 34 men-gane men grill' madake one of Japanese bamboo (Phyllostachys bambusoides) mine back of blade mono-uchi cutting area (of the shinai)	21
hijii elbow himo cord, sash or string 41 jinbu blade kanji Chinese characters kashira hand part (of the "kote") katana Japanese sword kawa-himo leather loop (on the hilt leather) keichiku a kind of bamboo (that grows in warm areas) keikogi training jacket kendogi training jacket kensen sword tip kissaki sword tip komono small leather loop (on the tsuru) koshi-ita back plate (of the hakama) kote gauntlets kote-bu forearm part (of the kote) men helmet men-buton-bu the men futon area men-gane men grill' madake one of Japanese bamboo (Phyllostachys bambusoides) mine back of blade mono-uchi cutting area (of the shinai)	25
himo cord, sash or string 41 jinbu blade kanji Chinese characters kashira hand part (of the "kote") katana Japanese sword kawa-himo leather loop (on the hilt leather) keichiku a kind of bamboo (that grows in warm areas) keikogi training jacket kendogi training jacket kensen sword tip kissaki sword tip komono small leather loop (on the tsuru) koshi-ita back plate (of the hakama) kote gauntlets kote-bu forearm part (of the kote) men helmet men-buton-bu the men futon area men-gane men grill' madake (Phyllostachys bambusoides) mine back of blade mono-uchi cutting area (of the shinai)	42
jinbu blade kanji Chinese characters kashira hand part (of the "kote") katana Japanese sword kawa-himo leather loop (on the hilt leather) keichiku a kind of bamboo (that grows in warm areas) keikogi training jacket kendogi training jacket kensen sword tip kissaki sword tip komono small leather loop (on the tsuru) koshi-ita back plate (of the hakama) kote gauntlets kote-bu forearm part (of the kote) men helmet men-buton-bu the men futon area men-chichi-gawa leather loops (on the men 34 men-gane men grill' madake (Phyllostachys bambusoides) mine back of blade mono-uchi cutting area (of the shinai)	1,44
kanji Chinese characters kashira hand part (of the "kote") katana Japanese sword kawa-himo leather loop (on the hilt leather) keichiku a kind of bamboo (that grows in warm areas) keikogi training jacket kendogi training jacket kensen sword tip kissaki sword tip komono small leather loop (on the tsuru) koshi-ita back plate (of the hakama) kote gauntlets kote-bu forearm part (of the kote) men helmet men-buton-bu the men futon area men-chichi-gawa leather loops (on the men 34 men-gane men grill' madake (Phyllostachys bambusoides) mine back of blade mono-uchi cutting area (of the shinai)	17
kashirahand part (of the "kote")katanaJapanese swordkawa-himoleather loop (on the hilt leather)keichikua kind of bamboo (that grows in warm areas)keikogitraining jacketkendogitraining jacketkensensword tipkissakisword tipkomonosmall leather loop (on the tsuru)koshi-itaback plate (of the hakama)kotegauntletskote-buforearm part (of the kote)menhelmetmen-buton-buthe men futon areamen-ganemen grill'madakeone of Japanese bamboo (Phyllostachys bambusoides)mineback of blademono-uchicutting area (of the shinai)	
katanaJapanese swordkawa-himoleather loop (on the hilt leather)keichikua kind of bamboo (that grows in warm areas)keikogitraining jacketkendogitraining jacketkensensword tipkissakisword tipkomonosmall leather loop (on the tsuru)koshi-itaback plate (of the hakama)kotegauntletskote-buforearm part (of the kote)menhelmetmen-buton-buthe men futon areamen-chichi-gawaleather loops (on the men34men-ganemen grill'madakeone of Japanese bamboo (Phyllostachys bambusoides)mineback of blademono-uchicutting area (of the shinai)	17
kawa-himoleather loop (on the hilt leather)keichikua kind of bamboo (that grows in warm areas)keikogitraining jacketkendogitraining jacketkensensword tipkissakisword tipkomonosmall leather loop (on the tsuru)koshi-itaback plate (of the hakama)kotegauntletskote-buforearm part (of the kote)menhelmetmen-buton-buthe men futon areamen-chichi-gawaleather loops (on the men34men-ganemen grill'madakeone of Japanese bamboo (Phyllostachys bambusoides)mineback of blademono-uchicutting area (of the shinai)	17
keichiku a kind of bamboo (that grows in warm areas) keikogi training jacket kendogi training jacket kensen sword tip kissaki sword tip komono small leather loop (on the tsuru) koshi-ita back plate (of the hakama) kote gauntlets kote-bu forearm part (of the kote) men helmet men-buton-bu the men futon area men-chichi-gawa leather loops (on the men 34 men-gane men grill' madake (Phyllostachys bambusoides) mine back of blade mono-uchi cutting area (of the shinai)	12
keikogi training jacket kendogi training jacket kensen sword tip kissaki sword tip komono small leather loop (on the tsuru) koshi-ita back plate (of the hakama) kote gauntlets kote-bu forearm part (of the kote) men helmet men-buton-bu the men futon area men-chichi-gawa leather loops (on the men 34 men-gane men grill' madake (Phyllostachys bambusoides) mine back of blade mono-uchi	
keikogitraining jacketkendogitraining jacketkensensword tipkissakisword tipkomonosmall leather loop (on the tsuru)koshi-itaback plate (of the hakama)kotegauntletskote-buforearm part (of the kote)menhelmetmen-buton-buthe men futon areamen-chichi-gawaleather loops (on the men34men-ganemen grill'madake(Phyllostachys bambusoides)mineback of blademono-uchicutting area (of the shinai)	6
kendogi training jacket kensen sword tip kissaki sword tip komono small leather loop (on the tsuru) koshi-ita back plate (of the hakama) kote gauntlets kote-bu forearm part (of the kote) men helmet men-buton-bu the men futon area men-chichi-gawa leather loops (on the men 34 men-gane men grill' madake (Phyllostachys bambusoides) mine back of blade mono-uchi cutting area (of the shinai)	18
kensen sword tip kissaki sword tip komono small leather loop (on the tsuru) koshi-ita back plate (of the hakama) kote gauntlets kote-bu forearm part (of the kote) men helmet men-buton-bu the men futon area men-chichi-gawa leather loops (on the men 34 men-gane men grill' madake (Phyllostachys bambusoides) mine back of blade mono-uchi cutting area (of the shinai)	18
komono small leather loop (on the tsuru) koshi-ita back plate (of the hakama) kote gauntlets kote-bu forearm part (of the kote) men helmet men-buton-bu the men futon area men-chichi-gawa leather loops (on the men 34 men-gane men grill' madake (Phyllostachys bambusoides) mine back of blade mono-uchi cutting area (of the shinai)	5
koshi-ita back plate (of the hakama) kote gauntlets kote-bu forearm part (of the kote) men helmet men-buton-bu the men futon area men-chichi-gawa leather loops (on the men 34 men-gane men grill' madake (Phyllostachys bambusoides) mine back of blade mono-uchi cutting area (of the shinai)	17
koshi-ita back plate (of the hakama) kote gauntlets kote-bu forearm part (of the kote) men helmet men-buton-bu the men futon area men-chichi-gawa leather loops (on the men 34 men-gane men grill' madake (Phyllostachys bambusoides) mine back of blade mono-uchi cutting area (of the shinai)	13
kote-bu forearm part (of the kote)  men helmet  men-buton-bu the men futon area  men-chichi-gawa leather loops (on the men 34  men-gane men grill'  madake (Phyllostachys bambusoides)  mine back of blade  mono-uchi cutting area (of the shinai)	21
menhelmetmen-buton-buthe men futon areamen-chichi-gawaleather loops (on the men34men-ganemen grill'madakeone of Japanese bamboo (Phyllostachys bambusoides)mineback of blademono-uchicutting area (of the shinai)	42
men-buton-buthe men futon areamen-chichi-gawaleather loops (on the men34men-ganemen grill'madakeone of Japanese bamboo (Phyllostachys bambusoides)mineback of blademono-uchicutting area (of the shinai)	42
men-chichi-gawaleather loops (on the men34men-ganemen grill'madakeone of Japanese bamboo (Phyllostachys bambusoides)mineback of blademono-uchicutting area (of the shinai)	34
men-ganemen grill'madakeone of Japanese bamboo (Phyllostachys bambusoides)mineback of blademono-uchicutting area (of the shinai)	34
madake one of Japanese bamboo (Phyllostachys bambusoides) mine back of blade mono-uchi cutting area (of the shinai)	4,35
madake (Phyllostachys bambusoides) mine back of blade mono-uchi cutting area (of the shinai)	34
mine back of blade cutting area (of the shinai)	
mono-uchi cutting area (of the shinai)	6
<u> </u>	17
	17
monomi the wide gap (in the men grill)	34
mosochiku a thick-stemmed bamboo (Phyllostachys pubescens)	6
nakayui leather thong' (on the shinai)	15
namako sea slugs (on the kote)	42
ootare big flap	25
ni-tou two swords	5
saburoku 3-shaku 6-sun shinai'(111cm)	5

saki-gawa	leather tip	11
saki-gomu	rubber tip	8,11
san-nana	3-shaku 7-sun shinai'(114cm)	5
sanku	3-shaku 9-sun shinai'(120cm)	5
sanpachi	3-shaku 8-sun shinai'(117cm)	5
seiza	formal kneeling position	29
shaku	old Japanese unit 30.3 cm (10-sun)	5
shinai	bamboo sword	5
shinogi	line through tip area	17
shokkou	decorative section (on the do and	
SHORROU	men-tare)	28
sun	old Japanese unit: 3.03 cm	5
tare	waist armor	25
tenugui	men towel	36
tsuba	guard	5,16
tsuba-dome	guard stop	5
tsuka	hilt	5
tsuka-gashira	pommel	5
tsuka-gawa	hilt-leather	5
tsuki	throat target area	34
tsuki-tare-bu	the throat flap	34
tsuru	cord (on the shinai)	5,8,12

### In conclusion

To do kendo safely, it is important to that your "shinai" and armor are kept in good condition through regular maintenance. Unless the kendo player (or the parents of young children) understand how the equipment is constructed and how to look after it it can be dangerous.

But kendo equipment doesn't come with a manual, unlike most things in today's world. Therefore we have written an easy to understand, illustrated manual to help kendo players can maintain their own equipment.

Kendo is something you need to learn, where you receive instruction from teachers and seniors. From that point of view, there is no need for a manual. However we think this manual will be worth it if it helps to make kendo safer.

We hope this manual is useful to kendo players everywhere.

First Japanese edition 1 Jul 1994
Second Japanese edition 1 Oct 1994
Third Japanese edition 1 Jul 1998
Second English edition 1 July 2001
Author/Illustrator Yasuji Ishiwata
Author/Translator Francis Bond and Yasuji Ishiwata
Address enquiries to the publisher:Fukuda Kikaku
2-6-43 Honcho, Asaka-shi, Saitama-ken, Japan 351-0011
TEL(048)465-5771 FAX(048)465-9370
E-Mail: budogu@big.or.jp
http://www6.big.or.jp/~budogu

Reproduction strictly prohibited.

We want to advocate expanding kendo and to make kendo safer. We don't intend to get money. It costs too much money to publish this book. So, this book is not published and not sold. But you can see at internet. Please not copy for sale.